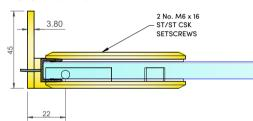
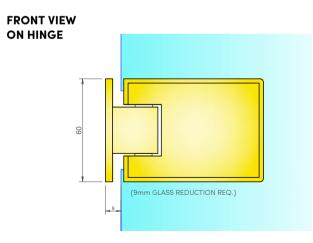


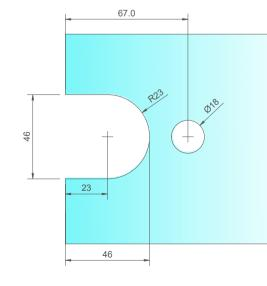
PLAN VIEW

ON HINGE

Seal shown is SH/GGA/S06(/10), sold separately.









The Glass Warehouse, 51-55 Fowler Road, Hainault, Essex, IG6 3UT

> Tel: +44 (0)20 8500 1188 info@theglasswarehouse.co.uk www.theglasswarehouse.co.uk

Copyright (C) - October 2020, All Rights Reserved

NOTES/SPECIFICATION:

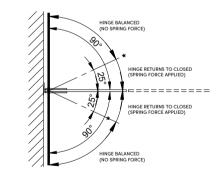
ALL HINGE COMPONENTS IN POLISHED BRASS

PRODUCT SUITABLE FOR 8MM TOUGHENED GLASS

HINGE SUPPLIED COMPLETE WITH:-

1) 2 NO. X 1.4MM TRANSLUCENT RUBBER GLAZING WASHERS. 2) 2 NO. M6 BRASS PLATED STAINLESS STEEL SOCKET HEAD CSK SETSCREWS

(NOTE CUSTOMER TO PROVIDE WALL FIXINGS TO SUIT APPLICATION AND STRUCTURAL REQUIREMENT)



PRODUCT REF:	SH/APH/H04/PB
PRODUCT REF:	
DESCRIPTION:	DIMENSIONED ELEVATIONS AND GLASS PREP DETAILS
DRAWING REF:	SH/APH/H04/PB

REQUIRED

GLASS PREP